

Operator's Enterprise Customers

S-38.3041 Operator Business

Helsinki University of Technology

S-38.3041

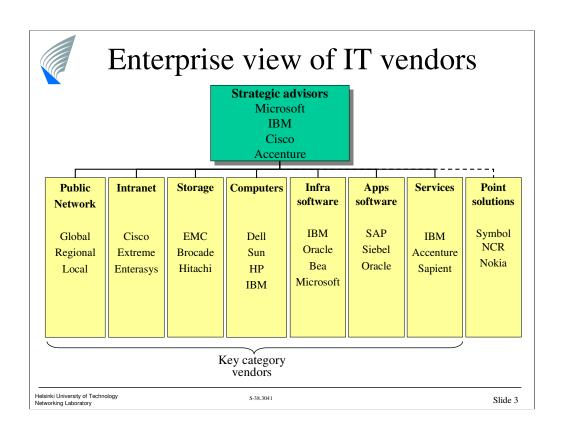


Enterprise IT in Nutshell

- The average enterprise spends
 - c. 4% of its gross revenue on IT
 - c. 500 EUR per month per employee on IT
 - c. 5-7% of total headcount on IT headcount
 - c. 60 EUR per employee per month on mobile (operator ARPU)
- Highest IT spending per employee in IT, telecom, and financial sectors
- Global enterprise IT market
 - c. 1000 BEUR in 2003
 - largest part is system integration and outsourcing services
 - c. 50% of global IT spending happened in the US in 2003

Helsinki University of Technology Networking Laboratory

S-38.3041



Key Issue Analysis

TCO is a powerful tool that is used to identify opportunities for better managing the IT environment. Some analysis, such as that needed to make an outsourcing decision, is impossible without understanding internal cost structures — including hidden costs. Enterprises that fail to account for all costs will also fail to see IT costs increase beyond sustainable and justifiable levels, and will make poor IT management decisions.



Total cost of ownership (TCO)

	DIRECT		INDIRECT
Capital	Labor	Fees/Other	End User IS
Hardware	Management	Communication	Peer/self support
→Servers	→ Network	→WAN	→Casual learning
→Clients	→System	→Service provider	→Scripting/
→Peripherals	→Storage	•RAS [']	development
→Network	· ·	→Internet access	→End-user Training
	Support	provider	→Satisfaction
Software	→Executive and	→Client access	
→Operating systems	s administration		Downtime
→Applications	→Help desk	Management &	→Planned
→Utilities	→Training	Support	→Unplanned
∍ IS	→Procurement	→Outsourcing	
		→Maintenance	
Acquisition	Development	contracts	
Costs	→Infrastructure	→Support contracts	
→ Depreciation	→Business	→Service levels	
→Leasing	applications	→Performance and	
→Expenses		Service level	
		Metrics	
Upgrades and Supplies			

Helsinki University of Technology Networking Laboratory S-38.3041

Slide 4

Key Issue: How is TCO used most effectively today?

Why measure TCO?

To obtain a better understanding of how IT investments support – or do not support enterprise business goals and processes

To gain objective information on costs and savings opportunities in "right-sizing," outsourcing and internal resource allocation

To identify and implement strategies for improving IS operations and performance

To gain comparative, competitive data against industry indices, best in class or peer enterprises

To understand key metrics and measurements needed to better run IS operations and provide value back to the enterprise

Strategic Planning Assumption: Through 2007, full support for PDAs' mobile phones will raise enterprise total cost of ownership (TCO) for client devices by at least 30 percent per user per year (0.7 probability).



Total cost per mobile employee

Case: 100 terminals for 3 years







	Laptop	PDA	Mobile phone
Acquisition	2200e	600e	200e
TCO per year	12300e	1946e	1414e
Investment life	3-4 years	24 months	18 months
Replacements	-	Once	Once
Total	(2200+3x12300) x100 = 3900ke	(2x600+3x1946) x100 = 704ke	(2x200+3x1414) x100 = 464ke

Source: Gartner, 2003

Helsinki University of Technology

S-38.3041

Slide 5

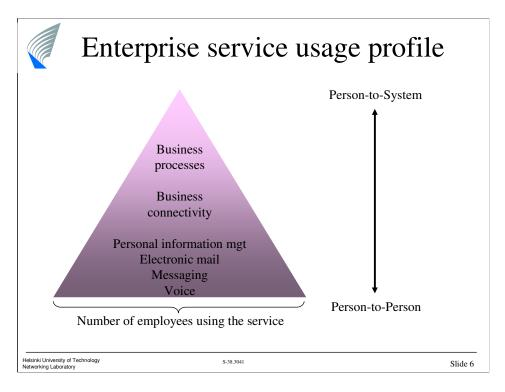
How will mobile, wireless management evolve?

As individuals carry more and more mobile devices — now up to several phones and PDAs *in addition* to a laptop or notebook — the cost per individual to the enterprise for safeguarding and managing platforms and data will rise. As illustrated above, Gartner provides the analysis for assessing and managing such costs.

Gartner's analysis of TCO for PDAs or smart phones with personal information manager (PIM) features is based on a review of the Windows and Palm platforms. Capital costs are based on a device with an acquisition cost as low as \$150, but growing to \$600 or more after accounting for accessories, travel kits, initial asset management and user setup. Provision is included for lost devices. Administration costs are considered equal for both platforms. Technical-support costs are slightly higher for Windows devices due to more-complex user interfaces. End-user operation costs represent about 40 percent of all costs, primarily due to the time investment required to keep PDAs synchronized with user desktops or servers.

Even at a few minutes per day (five minutes was factored into the estimate), this activity is a new diversion of user time that costs enterprises more than they might think.

Action Item: Enterprises should use TCO models to establish realistic expectations for support costs.



Employees need a multitude of services – but not everyone needs all services. Nokia takes a holistic approach to enterprise.

Rather than horizontal:

- RIM email
- MSFT PIM
- SAP business processes

We know we are not the only one looking at this holistically, but our strength in enabling application mobility, enabling secure mobile connectivity, and enabling cost efficient mobile voice are Nokia Competitive Advantages. Understanding the entire ecosystem here is the key.

Email is hot item now, but will likely become a commodity like mobile voice is today, but mobility and expertise therein is not a commodity.

Business processes

Office applications and company specific vertical applications

Business connectivity

Access to intranet from PC/laptop/ terminal

PIM

Calendar, phonebook, contacts

e-mail

e-mail to PC or mobile

Messaging

Voice, SMS, MMS, instant messaging

Voice

Calls in office and on the move



Role of Telecom Manager

- Telecom services belong to the strategic toolbox of all enterprises
- Telecom Manager is the person responsible for defining and implementing the telecom services strategy of a company
- Telecom services strategy is closely related to the overall IT strategy
- Telecom Manager can be a part-time job of a CEO or a full-time job as a leader of telecom experts

Typical mission statement

Leverage telecommunications technology and services to the greatest possible benefit and competitive advantage of the business

– at the lowest cost

Helsinki University of Technology Networking Laboratory S-38.3041



Tasks of Telecom Manager

- Trouble resolution (measurable meters)
 - Trouble ticket system
 - Help desk system
 - Training and end-user education
- Project management (measurable meters)
 - Triggers for change: innovation, system life cycle, growth, financial reasons
 - Identify needs, solicit proposals, select vendors, supervise implementation
- Billing audit and review (measurable meters)
 - Inventory all company telecom services and equipment
 - Exercise audit approval of all telecom bills
 - Identify and target fraud abusers
- Strategic planning
 - Help to see how telecom aids the company strategy
 - Consolidate an centralize services, equipment, and billing wherever possible
 - Remain forward-looking into possibly useful new technology

Helsinki University of Technology S-38.3041 Slide 8



Telecom purchase process

- 1. Define your need (must have/nice to have)
- 2. Request for proposal/quotation (RFP, RFQ)
- 3. Select a provider (optimize the price-quality ratio)
 - Prospecting (pick up max 5-10 candidates for brief interview)
 - Qualification (pick up the top 3-4 for solution presentation)
 - Presentation (pick up 2 for finals, visit reference customers)
 - Closing (check terms and conditions, with your lawyer...)
- 4. Manage change successfully
 - Do your part
 - Keep the timeline
 - Be serious about training
 - Know when to cry wolf
 - Tell your customers

Helsinki University of Technology Networking Laboratory S-38.3041



Typical RFP content

- Existing environment
- Applications (service level agreements/SLA)
- Cost expectations
- Format guidelines of response
- Contact rules
- Time frames

Helsinki University of Technolog Networking Laboratory

S-38.3041



Portfolio of services

Business telephone system

- Office voice switching (PBX vs Centrex, packet vs circuit)
- Office voice access (wireline vs wireless)
- Long-distance calls
- Value-added services (voice mail, call centers, ...)

PC connectivity

- Internet access (fiber, ADSL)
- Intranet (leased lines ... managed VPN)
- Value-added services (mailboxes, web hosting, ...)

Mobile wireless services

- Cellular (GSM, WCDMA)
- Professional mobile radio (TETRA, iDEN)
- Two-way radio/walkie-talkies

Helsinki University of Technology Networking Laboratory

S-38.3041



Portfolio of service providers

Local fixed network operator

- Main asset: wireline network, subscriber base
- Trend: joining forces with other players

National cellular network operator

- Main asset: national cellular coverage, subscriber base
- Trend: expanding to full-service, and MVNO

Service operator

- Main asset: server bank, customer service
- Trend: packaging mobile and fixed services, VoIP

System integrator

- Main asset: tailored software, project mode
- Trend: exploiting the VoIP and MVNO opportunities

Helsinki University of Technology Networking Laboratory S-38.3041



Operator's Customer Segments

Number of employees

- Small => Price list process (cmp. consumer customers)
- Large => RFP process

Location

- Multisite => VPN issues (voice, Intranet)
- International => Multioperator issues

Ownership

- Private => Demand-driven flexible purchase process
- Government => Budget-driven regulated purchase process

Business and service duration

- Continuous => Customer retention focus
- Event (e.g. sports, conferences) => General marketing focus

Specific business domains

Helsinki University of Technology Networking Laboratory S-38.3041



Impact of Value Nets

- ICT moves companies from value chains to value nets
- More dynamic partnerships
- Companies increasingly outsource, share, and off-shore ICT solutions
- Extranets
 - From dedicated networks to Internet
 - Centralized directory and brokerage servers
- Voice-over-IP
 - Trading of outsourced VoIP-PABX capacity
 - Integration of business rules with VoIP

Helsinki University of Technology Networking Laboratory S-38.3041



Managing market uncertainty

- Assess market uncertainty
- Choose your risk level
- Experiment with parallel projects
 - Cut downside, "put eggs in different baskets"
 - Add upside, "buy several lottery tickets"
- Keep learning
 - Use incremental decision milestones for projects
 - Recalculate business cases of projects

Source:M.Gaynor, 2003

Helsinki University of Technology Networking Laboratory

S-38.3041

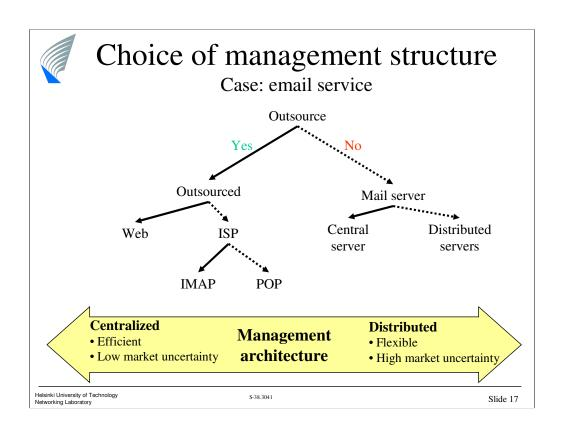


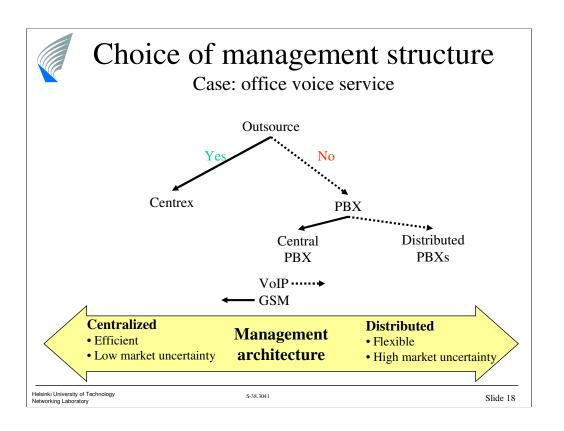
Market uncertainty

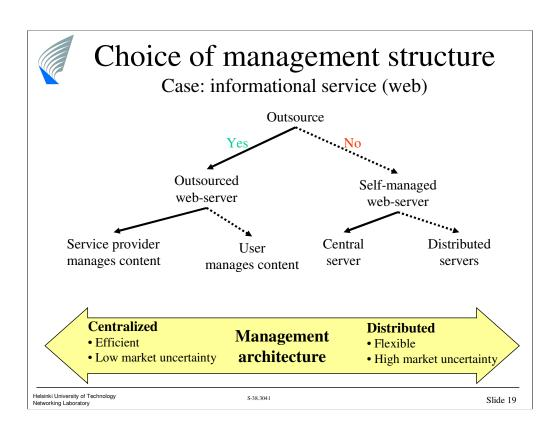
How to measure it?

- Ability to forecast the market
- Emergence of a dominant design
- Agreement among industry experts
- Feature convergence and commodity nature
- Changes in standards activity

Helsinki University of Technology Networking Laboratory S-38.3041









Value of experimentation

Real options theory

Value of experimentation

- 1. increases as the market uncertainty increases
- 2. increases (in a decreasing manner) as the number of parallel experiments increases
- 3. decreases (in a decreasing manner) as the learning develops over generations of experiments

Helsinki University of Technology

S-38.3041



Value of experimentation

Examples

- Internet
- GPRS content
- NTT DoCoMo i-mode content
- Microsoft Windows applications
- Symbian OS applications

Ecosystems that exploit the value of experimentation are more likely to match the market needs

Helsinki University of Technology Networking Laboratory S-38.3041



Case: Finnish Universities

Telephony service cost

	#	Average per employee (€/y)	Deviation (€)
Polytechnic schools	6	472	149
Universities	8	250	104
< 1000 employees	8	447	138
> 1000 employees	6	210	77

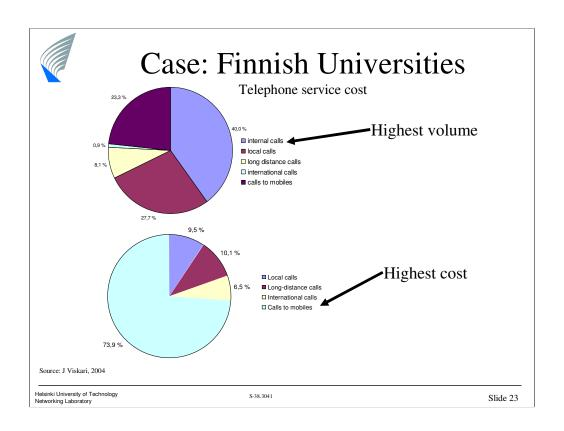
How to reduce cost?

- Going GSM-only
- Going VoIP-only

Source: J. Viskari, 2004

Helsinki University of Technology Networking Laboratory

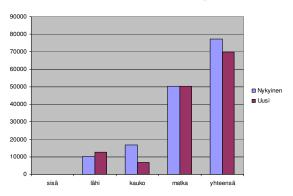
S-38.3041





Case: Finnish Universities

Reference case: Traffic costs of "pure VoIP"



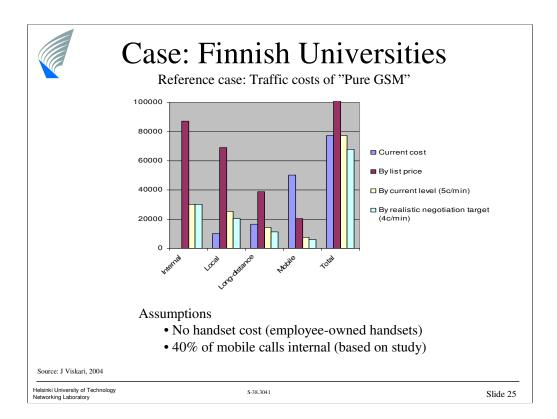
Assumptions

- 17% of calls to other universities (no long-distance charge)
- 40% of mobile calls internal (based on study)

Source: J Viskari, 2004

Helsinki University of Technology Networking Laboratory

S-38.3041





Case: Large event

World Championships in Athletics (WCA), Helsinki 2005

- Lots of temporary capacity needed
 - temporary cabling (voice, data, video)
 - additional radio capacity (GSM, WCDMA, TETRA, WLAN)
 - several temporary Intranets
 - temporary servers and terminals
- Operators have established dedicated event units
- Traffic costs small compared to fixed costs
- CAPEX is small compared to OPEX
- Wireless has better cost-benefit ratio than wireline for temporary use, but the high risk of failures favors wireline

Helsinki University of Technology Networking Laboratory S-38.3041